www.actuator.ru

тел.: (495) 662-87-56

e-mail: iai@actuator.ru



# Introduction to RoboCylinder

**4th Revised Edition** 



Easy Programming: Acceleration and deceleration can be set independent of each other, providing excellent control of work. Dramatically reduce work damage and error. Stainless Steel Dust Strip: Keeps contaminates out of the system, prolonging actuator performance and efficiency.

> Ball Screw Lubrication: The AQ Seal is engineered to provide precise lubrication to critical points and will ensure optimal maintenance-free operation.

Coupling Motor Specification: Optimized for fast and easy motor change-outs. Reduce downtime and maximize your return.

> Slider Type Actuators: Speeds of up to 1800mm/s and stroke lengths of 1200mm, the slider type actuator performs flawlessly in many applications.



Rod Type Actuators:

Mounts like an air cylinder and operates at speeds of up to 800mm/s at strokes of 500mm offering smooth transitions unseen with air cylinders. With up to 1500 positioning points, you can produce a variety of products on the same automation line.

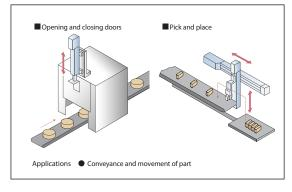


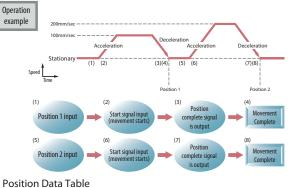
GB

e-mail: iai@actuator.ru RoboCylinder Benefits

## The 7 Benefits of RoboCylinder

Multiple Positioning - With the RoboCylinder, you can achieve positioning of up to 1500 points and a repeatability of +/- 0.02mm. Use one assembly line to produce a variety of products.

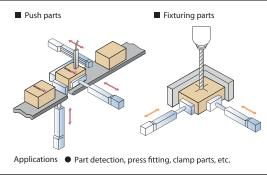




(Set on a teaching pendant or using PC software)

-	No.	Position (mm)	Speed (mm/sec)	Acceleration (G)	Deceleration (G)	Push (%)	Positioning band (mm)
	1	100	100	0.3	0.3	0	10
	2	200	200	0.3	0.3	0	20

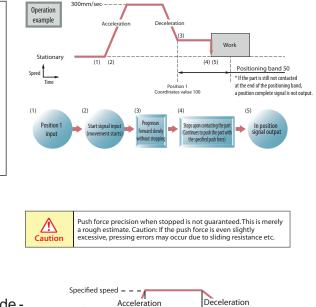
**Push and Hold** – The push force (pressing force) can be easily adjusted by changing the position data values. The push force can be set to be constant. This function is perfectly suited for holding parts and press fitting. Easy adjustment of force equals higher quality production.

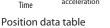


Position Data Table

(Set on a teaching pendant or using PC software)						
No.	Position (mm)	Speed (mm/sec)	Acceleration G	Deceleration G)	Push (%)	Positioning band (mm)
1	100	300	0.3	0.3	50	50

Acceleration/Deceleration Settings – Set the acceleration and deceleration independently on the RoboCylinder. This helps improve cycle time and drastically reduce part damage.





Set on a teaching p endant or using PC software

acceleration

(set on a teaching pendant of using i C software)						
No.	Position (mm)	Speed (mm/sec)	Acceleration (G)	Deceleration (G)	Push (%)	Positioning band (mm)
1	300	100	0.3	0.01	0	0.1
2			0.3	0.01	0	0.1

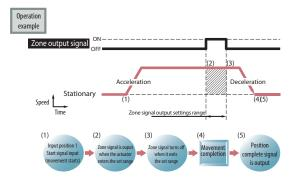
\_ \_ \_

No shock (no jarring) deceleration

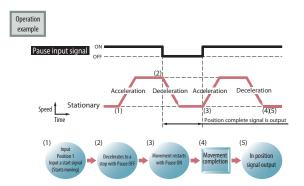
e-mail: iai@actuator.ru

### ROBO CYLINDER

**Zone Output** – Output a signal when the RoboCylinder reaches a preset range, all without a need for external sensors. The zone output function allows the RoboCylinder to shorten cycle time, output a danger area signal and can be used for a variety of applications. Save yourself time, money and effort of adding external cumbersome sensors.

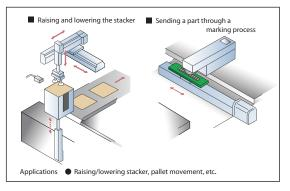


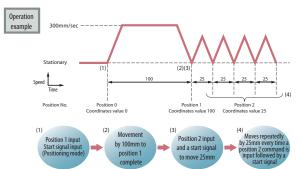
**Pause Input** – Unlike pneumatic systems, RoboCylinders are capable of stopping at any point of the stroke during operation. This allows for collision prevention and greater safety for operators and equipment.



6

### **Incremental/Decremental Moves** – When performing continuous movement with uniform pitch, repetitive movement is possible with data of a single position. Using this function can speed up programming and reduce I/O count.





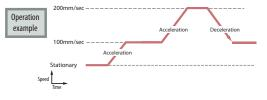
Position Data Table

(Set on a teaching pendant or using PC software)

No.	Position (mm)	Speed (mm/sec)	Acceleration (G)	Deceleration (G)	Push (%)	Positioning band (mm)
1	100	300	0.3	0.3	0	0.1
2	25	300	0.3	0.3	0	0.1

### Speed Change During Movement –

Speed can be changed easily during movement. Set a position band and change your speed during movement to improve cycle time and minimize part defects.



тел.: (495) 662-87-56

## Model Categories

Controller-integrated Type	Features       ERC2 electric actuators are low-cost, controller-integrated actuators with a built-in controller. You do not need extra space for a separate controller minimizing the control area. These electric actuators are available at affordable prices similar to those of air cylinders, and thus are great economical, high-quality candidates for replacing air cylinders.         Applications       Use of multiple actuators in one system. Transfer, raising/lowering, push-out, push-motion.         Example: Positioning of automobile rear panels       Example: Positioning of automobile rear panels
Slider Type	Features       The slider on the actuator moves forward and backward to perform positioning operations. The built-in linear guide helps achieve excellent linearity and also enables handling of an uneven load. Slide-type actuators are available in one of three motor-installation specifications including the coupling type, built-in (direct connection) type and reversing type.         Applications       Transfer and positioning along a straight
	Applications In ansier and positioning along a straight line Product picking & placement systems consisting of multiple axes Example: Picking & placement of products
Rod Type	Features The rod extends and contracts from/into the actuator to perform positioning and push-motion operations. You can select one of three guide options including "no guide," "single guide" and "double guides." Rod-type actuators are available in one of three motor-installation specifications including the coupling type, built-in (direct connection) type and reversing type.
and the second second	Applications       Raising/lowering of loads and stockers         Pushing-out of products (pushers)         Press-fitting of loads, crimping         Example: Press-fitting and assembly of resin parts
Table type/ Arm type/Flat type	Features The table or arm on the actuator slides to perform positioning and push-motion operations. The built-in linear guide helps achieve excellent linearity and also enables handling of an uneven load. Compared to rod-type actuators, these actuators allow for easy installation of devices.
	Applications Raising/lowering of loads and stockers (Effective for devices and loads having many overhangs) Pushing-out of products (pushers)
	Example: Raising/lowering of inkjet heads

Weine

ROBO CYLIND	
Gripper type/ Rotary type	Features Gripper-type actuators allow for adjustment of gripping force to hold even fragile loads with soft gripping action. Rotary-type actuators offer versatility, functioning both as an index station to perform 360-degree positioning operations, and as a conveyor that rotates infinitely in the same direction.
	Applications Rotary - Indexing and rotation/movement of loads
	Example: Palletizing of loads using a SCARA robot
Cleanroom specification	$\begin{tabular}{ c c c c c c c c c c c c c c c c c c c$
A MARINE STATE	Applications Transfer and positioning inside a clean room
Dust-proof/ Splash-proof specification	Features These actuators have an IP54, IP65 or IP67 protective structure to withstand use in a harsh environment where the actuator comes in contact with powder dust, water splashes, etc.
	Applications Transfer & positioning structure in
	machine tools, food processing machines and cleaning systems Example: Feeding of water jets
Controller	machine tools, food processing machines and cleaning systems
	Features       Our controllers support various control methods including positioner control, solenoid-valve control, pulse-train control, serial communication, field network (ProfiBus, DeviceNet, CC-Link, EtherCAT, Ethernet-IP/ProfiNet) and program



e-mail: iai@actuator.ru RoboCylinder Series

## **RoboCylinder Series**

Pulse & Linear Motor Actuators



The ERC series actuators are the affordable SOLUTION and benefit from a built-in controller improving usability.

### Features

- 1. The built-in controller offers simple wiring.
- 2. No need for extra installation space for controllers.
- 3. Exceptional value; actuator price includes the controller.

Controller	(Built-in)	Input Power	DC24V

<b>RCP 21314</b> Series
-------------------------



The RCP series actuators are high-value and driven by a pulse motor capable of generating high FORCE at low speed.

### Features

- 1. Vast variety of unique electric actuators.
- 2. The characteristics of a pulse motor are utilized to generate strong push force.
- 3. The table type of RCP3 series is comstructed with a high-rigidity slide mechanism for greater moment leads.

	Controller	PSEP PCON PSEL	Input Power	DC24V
--	------------	----------------------	-------------	-------





Slim RCL linear motor actuators are designed for high-speed operation with an acceleration up to 2 G.

### Features

- 1. The sine-wave drive using 3-phase coil ensures quiet and smooth motion.
- 2. A magnetic leakage is prevented to outside.
- 3. Extremely compact body by adopting the linear motor technology without rotating speed-reducer.



## **ROBO GYLINDER**

RCD 1 Series	Ultra-compact RCD micro cylinders continue the miniaturization level of RCL series with low costs of a brushless DC servo motor.
	Features
3.00	<ol> <li>Minimal size with a cross-section of only 12 mm with a body length as short as 60 mm.</li> </ol>
and the second sec	<ul> <li>2. Drive with permanent magnet motor allows a maximum speed of 300 mm/s and a maximum acceleration of 1 G.</li> <li>3. 3-point positioning with acceleration rate and push force adjustment for replacing compact air cylinders.</li> </ul>
	Controller DSEP Input Power DC24V
RCA 112 Series	The RCA series is powered by a 24 V servo motor that can be installed in the same manner as air cylinders.
	<ol> <li>Features</li> <li>Various mounting brackets similar to what you normally use with air cylinders are supported.</li> <li>Available in one of three motor-installation specifications including the coupling type, built-in (direct connection) type and reversing type.</li> <li>Home check sensor (optional)</li> <li>Optional high acceleration/deceleration function that enables operations at 1 G. A power-saving option that lowers power consumptionis also offered.</li> </ol>
all del	Controller ASEP ACON ASEL Input Power DC24V
RCS 213 Series	Mini/Small/Medium/Large size actuators can be operated with a 230 V power supply.
	<ol> <li>Features</li> <li>Max speed of 1800 mm/s, max load capacity of 80 kg, and max stroke of 1100 mm.</li> <li>With the XSEL controller, 3 or more axes can be combined as cartesian systems.</li> <li>Available in one of three motor-installation specifications including the coupling type, built-in (direct connection) type and reversing type.</li> <li>Optional high acceleration/deceleration function that enables operations at 1 G.</li> </ol>
	Controller SCON SSEL Input Power AC230V XSEL



e-mail: iai@actuator.ru Mini RoboCylinder Lineup

## Mini RoboCylinder Models

## Mini Slider type RCP3IRCA2

### The slider on the main body moves back and forth until it is positioned.

The motor can easily perform switching operations for the unit model.
 Select from Reversing type with a reduced total length and Slim Straight type (Coupling type).

Used for jig and workpiece positioning, table travel, etc




Motor Unit Coupling type

Motor Unit Reversing type

## Mini Rod type RCP3IRCDIRCA2IRCS2

### The rod extends and retracts from the main body, gets into position and presses.




e-mail: iai@actuator.ru

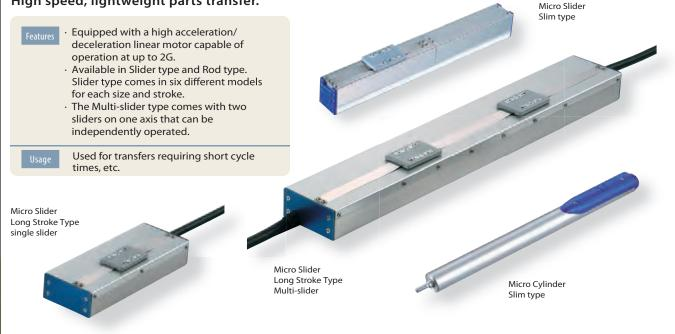
### ROBO CYLINDER



### The table on the main body slides until it is positioned.



### High speed, lightweight parts transfer.





## **Quasi-pneumatic Controllers**

# PMEC/PSEP/ASEP/DSEP controllers designed exclusively for 2-point and 3-point positioning

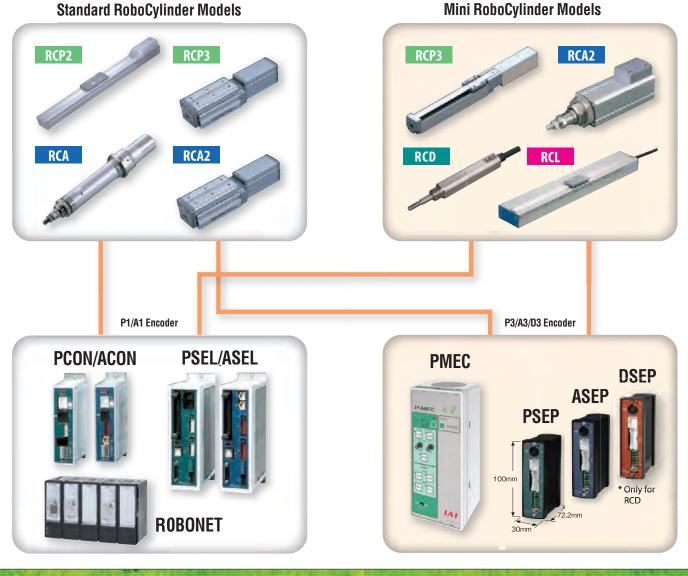
Unlike conventional controllers, the PMEC/PSEP/ASEP/DSEP require only a few movement positions. These 230 VAC MEC ("Mechanical Engineer Control") and 24 VDC SEP ("Simple Easy Positioner") controllers are for applications where the actuator only travels between 2 or 3 points, which is usually the case with air cylinders.



If you have been using air cylinders and are unhappy with the long time needed to change movement positions or want to stop actuator movement between 2 points, you can use the RoboCylinder with MEC and SEP controllers.

We also have an IP53 rated dustproof SEP type that can be placed near the actuator for operation as is done with solenoid valves.

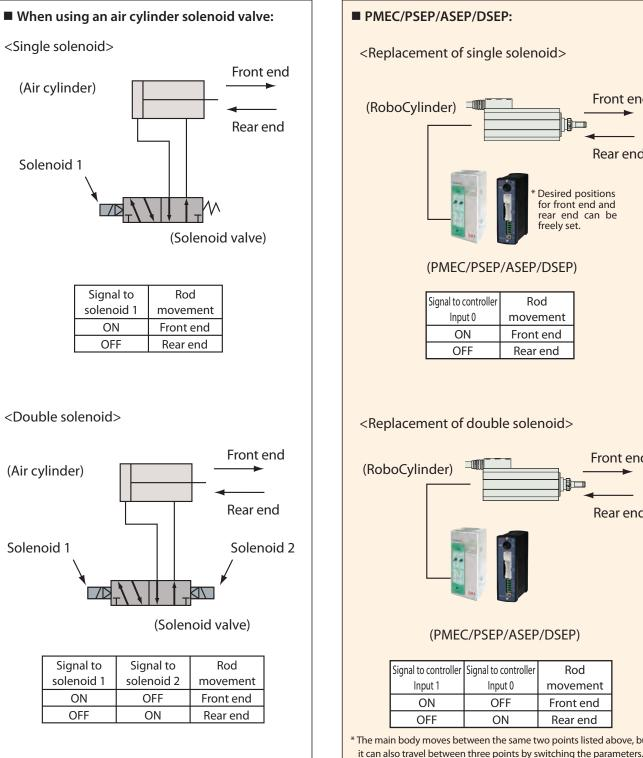
MEC & SEP controllers are not just for the Mini RoboCylinder lineup. They can also be used with Standard RoboCylinders with P3 or A3 encoder. Conventional controllers can also be used with the Mini RoboCylinders (except RCD series) with P1 or A1 encoder.

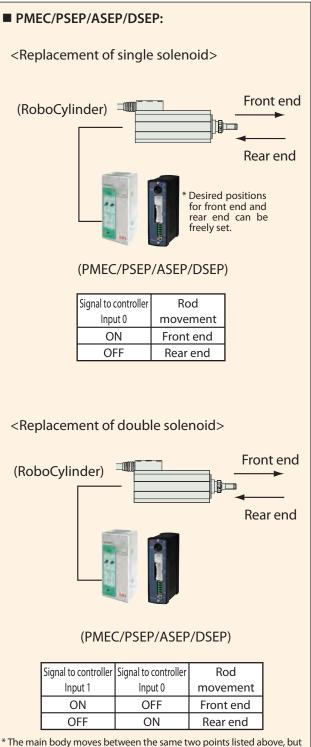


## MEC & SEP Operating Methods

### Operates using the same signals used for air cylinder solenoid valves

MEC and SEP controllers (24VDC/230VAC) can be operated with the same signals used for air cylinder solenoid valves. Solenoid valves come in two types: Single solenoids and Double solenoids. The PMEC and PSEP/ASEP/DSEP support signals for both.







e-mail: iai@actuator.ru IK Series

## **Cartesian RoboCylinder Systems**

**Multi-Axes System** 

**IK Series** 

## RoboCylinder IK Series

### Your Multi-Axes Solution!

Easy Assembly The complete kit includes everything needed for fast and easy assembly

TITUTION OF

### Low Cost

With the IK Series, your ROI is realized faster than you can imagine, making IAI the perfect complete solution for any application!

### **Motor Options**

The IK Series is offered in both pulse and servo motors. Choose the pulse motor for applications requiring high thrust at low speeds. Choose the servo motor for applications requiring constant thrust regardless of the operating speed.



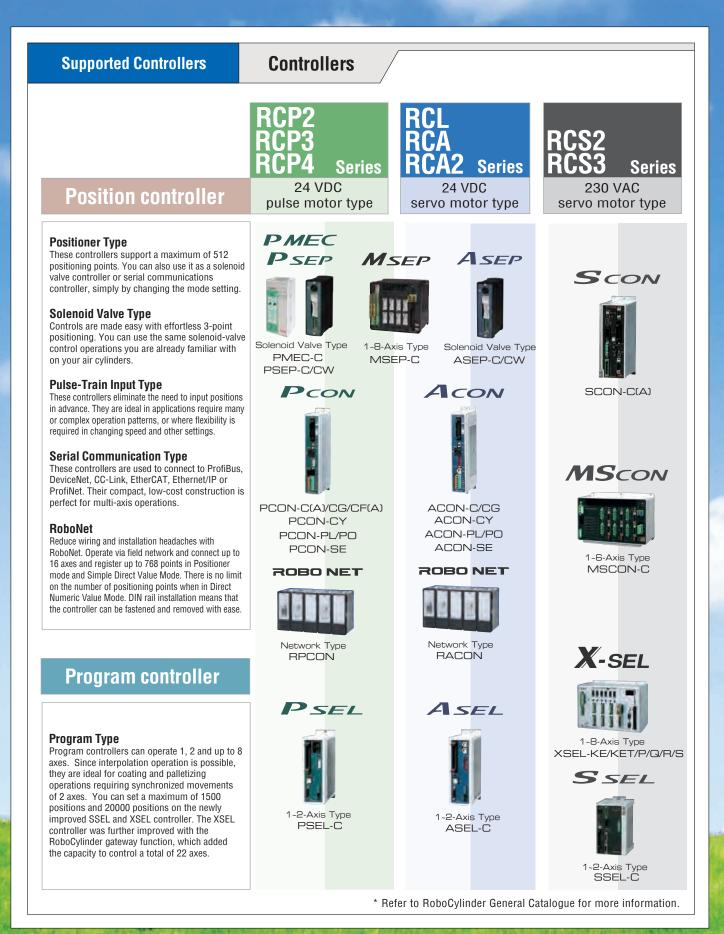
### **High Functionality** Combined with the PCON/PSEL/SCON/SSEL/XSEL controllers, complex programming is made easy.





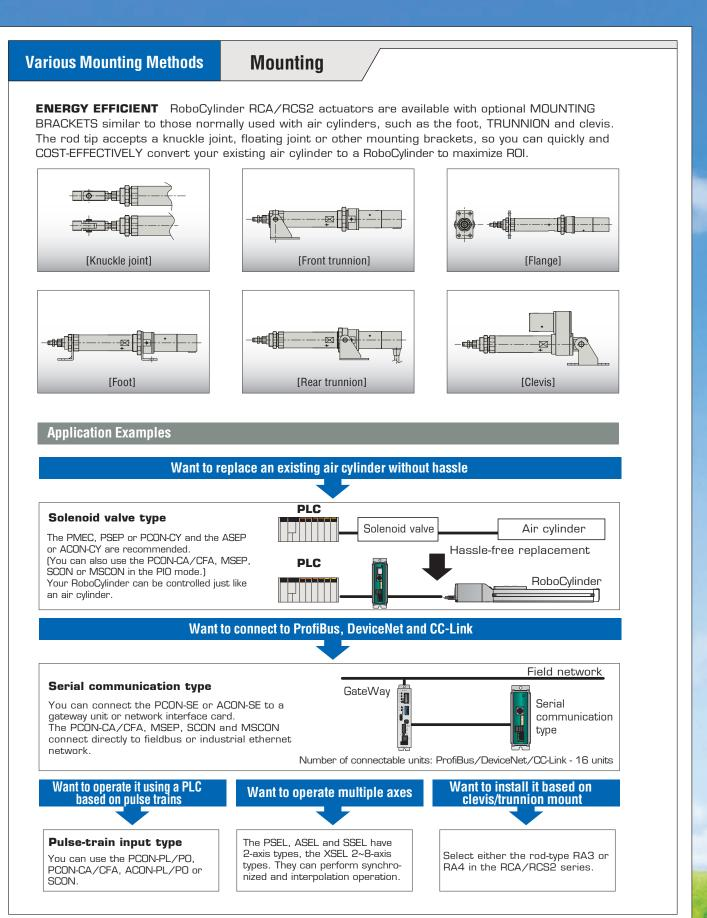
e-mail: iai@actuator.ru Supported Controllers

### Controllers



<u>www.actuator.ru</u> тел.: (495) 662-87-56 Mounting Variations e-mail: iai@actuator.ru

### Mounting



## Way Out of Cost Trap Pneumatics





Green Automation by IAI: Higher Quality, Lower Running Costs, Sustainability

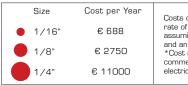
Using energy in an efficient manner will cut running costs and benefit the environment and as a result can significantly boost the image of a business in the public eye. With this said, it is essential and clear that we see the convergence of environmental and business needs are indeed in sync. We at IAI see this and are working hard to build energy efficient products so both businesses and our environment can benefit each and every day.

How much money is leaking out of your system?

The Industry, Research and Energy (ITRE) Comitee of the European Parliament has reported that many facilities have no idea how much their compressed air systems cost on an annual basis, or how much money they could be saving by improving the performance of these systems. Do you know how much money is leaking out of your system?

The excessive cost of leaks

An example of how expensive one small leak can cost, consider the figure below:



Costs calculated using electricity rate of € 0,1 per kVN\*, assuming constant operation and an efficient compressor. \*Cost adjusted for average commercial retail price of electricity (Nov. 2007)

Just one small ¼" hole can cost you € 11000 per year! Even without a visible hole, pinhole leaks are very common and add up to a costly energy bill. Energy costs are skyrocketing and so will the cost of air leaks that plague most systems. Leaks can also be a significant source of wasted energy in an industrial compressed air system, sometimes wasting 20-30% of a compressor's output. Leaks will drop system pressure and make air tools function less efficiently, adversely affecting production.

### Eliminate your problems with RoboCylinder

You can eliminate costly losses with IAI's RoboCylinder electric actuator today! RoboCylinder offers you easy to use software and all of the benefits of a high-quality electric actuator. Did you know that the effective energy efficiency of IAI's RoboCylinder line is 80-90%, while a typical overall efficiency is around 10% for a compressed air system? Power Consumption Test: RoboCylinder vs Air Cylinder

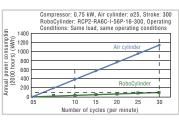
IAI devised a precision power consumption test procedure to measure energy efficiency. Both the air cylinder and RoboCylinder were tested with identical variables. Variables included dwell time, cost of electricity, cost of compressed air, speed, payload, stroke, ambient temp and operating time.



RoboCylinder Running Costs only 1/3 to 1/10 of an Air Cylinder

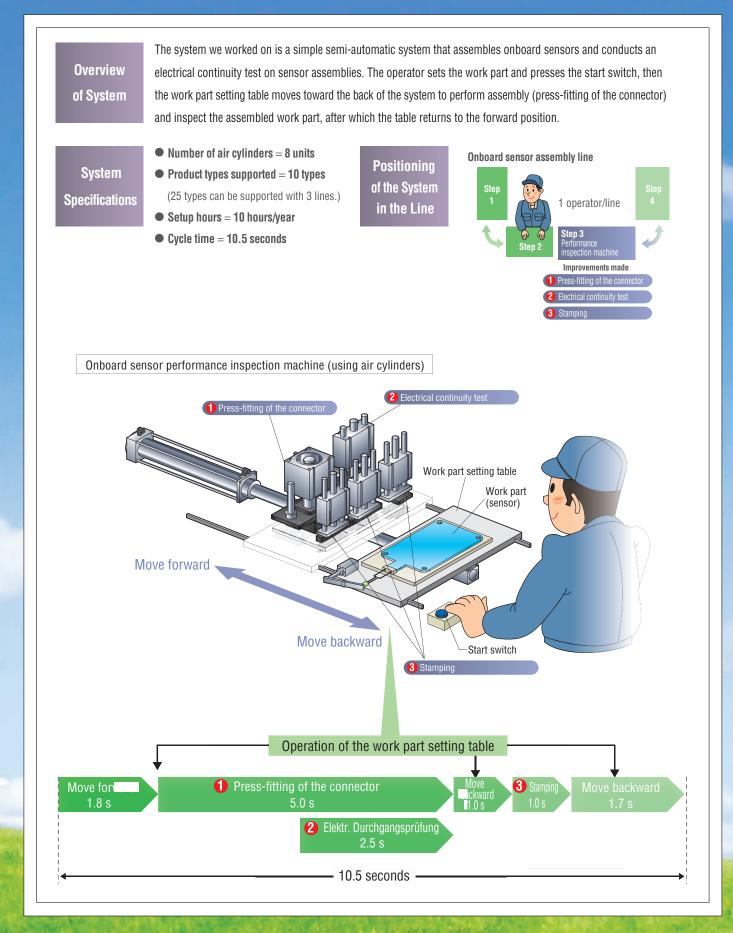
As the operation frequency increases, the energy requirements of air cylinders increase exponentially, while the power consumption rate remains constant with the energy efficient RoboCylinder. Therefore, the differentials in power consumption between the two actuators increase as the number of cycles per minute increases. Based on IAI's calculations, when the two actuators are operating at 10 cycles per minute, the RoboCylinder only requires 1/3 the power of the air cylinder. When the actuators are operating at 30 cycles per minute, the difference is even more profound, with the RoboCylinder only requiring 1/10 the power of the air cylinder! Keep in mind that

no industrial plant uses just one actuator; the more actuators your plant requires, the more savings and ROI with energy efficient RoboCylinders.



<u>www.actuator.ru</u> тел.: (495) 662-87-56 Increase of Production Efficiency e-mail: iai@actuator.ru

### **Example for Improvement Pneumatic**

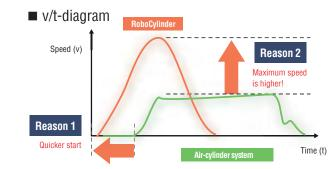


lm-

## Transformation by RoboCylinder

#### **Cycle Time Reduction for "Work** provement Part Setting Table" Operation

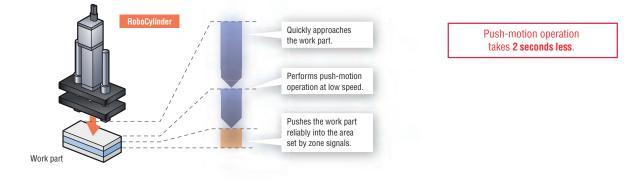
With the air-cylinder system, the "work part setting table" could not be operated faster because it would have increased the shock upon stopping. With the RoboCylinder system, on the other hand, the maximum speed can be increased because the actuator stops without generating shock. In addition, the RoboCylinder system starts quicker than the air-cylinder system, which enabled significant reduction of the cycle time.



"Work part setting table" operation takes 1.8 seconds less.

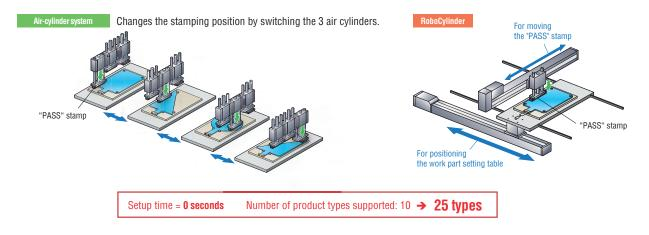
lm-Cycle Time Reduction for "Conprovenector Press-fitting" Operation ment 2

With the air-cylinder system, an automatic switch was used to determine whether the work part had been pressed to the specified position, which made the operation unstable and required 4 seconds for the press-fitting action to ensure quality. With the RoboCylinder system, on the other hand, push-motion operation can be performed using the zone function and consequently the press-fitting time was successfully reduced by 2 seconds.

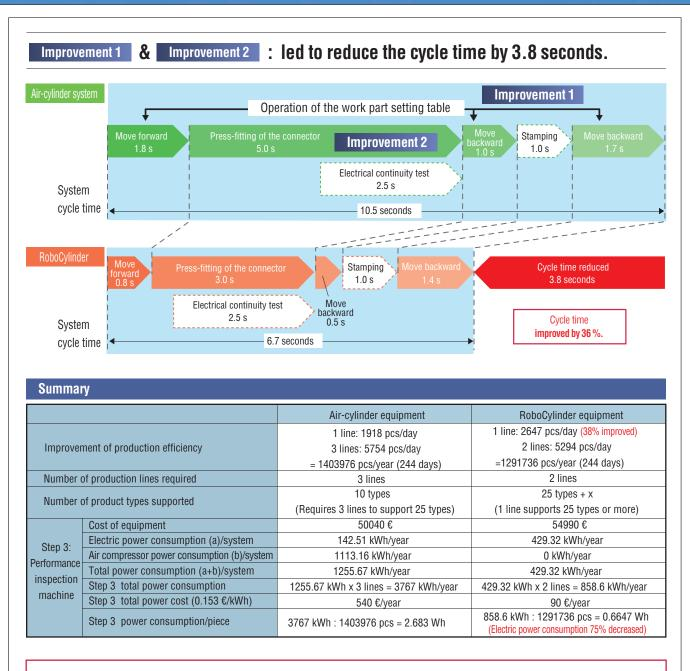


lmprove Supporting more product types ment 3

With the air-cylinder system, multiple product types (10 types) were supported by switching the three air cylinders at the stamping location of the work part inspection "PASS" stamp. By motorizing the system, 25 product types are now supported. With the motorization of the "connector press-fitting" and "electrical continuity test," these steps can now support 25 product types, as well. (The time spent on setup went down from 150 seconds per day to 0 seconds.)



## Transformation by RoboCylinder



### Production capability: Air-cylinder equipment x 3 lines is equivalent to RoboCylinder equipment x 2 lines

### • Cost saved in 3 years after switching to RoboCylinder equipment at Step 3

	① Air-cylinder equipment	② RoboCylinder equipment	Difference (2 - 1)
Equipment cost	50040 € x 3 lines = 150120 €	54990 € x 2 lines = 109980 €	- 40140 €
Labor cost	64980 € x 3 operators x 3 years = 584820 €	64980 € x 2 operators x 3 years = 389880 €	- 194940 €
Energy cost	540 € x 3 years = 1620 €	90 € x 3 years = 270 €	- 1350 €
Total	736560 €	500130€	- 236430 €

Exchange rate: 100 yen = 1 €, Euro amounts rounded to the nearest 100 €

### <u>www.actuator.ru</u> тел.: (495) 662-87-56

e-mail: iai@actuator.ru

RoboCylinder Product Introduction V4, Flyer No. 0813-E, Version UST-INTRO-4





# OVER 35 YEARS OF IAI!

STABLISHED IN 1976, IAI HAS GROWN GLOBALLY TO SERVE OVER 31 COUNTRIES. IAI HAS 25 REGIONAL OFFICES IN JAPAN AND IS PROUD TO ANNOUNCE A NEWLY CONSTRUCTED HEADQUARTERS, WITH AN ADJA-CENT STATE OF THE ART MANUFACTURING FACILITY TO PRODUCE THE HIGHEST QUALITY AUTOMATION ROBOTS. IAI IS CONSTANTLY STRIVING IN THE PURSUIT OF 'QUALITY AND INNOVATION.' OUR FOCUS IS ALWAYS AIMED AT OUR CUSTOMERS AND THEIR NEEDS TO OFFER HIGH QUALITY AND INNOVATIVE SOLUTIONS TAILORED FOR SPECIFIC CUSTOMER APPLICATIONS. IAI EUROPE WAS ESTABLISHED IN 1995 TO BETTER SERVE THE NEEDS OF FACTORY AUTOMATION. WITH OUR HEADQUARTERS CLOSE TO FRANKFURT, SUPPORT IS ALWAYS A PHONE CALL AWAY WHERE YOU CAN REACH EXPERIENCED ENGINEERS.

FROM OUR EASY TO USE SOFTWARE, TO COMPLETE AUTOMATION SOLUTIONS, WE PROVIDE YOU WITH THE TOOLS NECESSARY TO SCALE YOUR BUSINESS. When you demand innovative and high quality robots, excellent service and support for your unique needs, demand IAI!



**IAI Headquarters** 

On the windows of the newly constructed headquarters spell out the character for 'heart' in Japanese. This character is rich and meaningful, symbolizing the heart, spirit, attention and sincerity of IAI's commitment to the users of IAI products.



#### ISO 9001:2000

IAI has been certified for ISO 9001:2000 and JIS Q9001:2000 by an independent auditor to be in conformance with ISO 9001:2000 and JIS 9001:2000. We at IAI are continually improving our methods to produce quality products and services that surpass customer expectations.



#### **RoHS** Compliant

IAI is RoHS compliant and recognizes the responsibility in reducing hazardous substances to better serve our customers and our environment.





### IAI CORPORATION

Global and Asean Headquarters 645-1 Shimizu, Hirose, Shizuoka 424-0102, Japan Phone: +81-543-64-5105 Fax: +81-543-64-5182

### IAI Industrieroboter GmbH

Ober der Röth 4, D-65824 Schwalbach, Germany

Phone: +49-6196-8895-0 Fax: +49-6196-8895-24

European Headquarters

4-111

American Headquarters 2690 W 237th Str., Torrance, CA 90505, USA Phone: +1-310-891-6015 Fax: +1-310-891-0815

IAI America Inc.

IAI (Shanghai) Co., Ltd

Chinese Headquarters Shanghai Jiahua B.C. A8404.808, Hongquiao Rd., Shanghai 200030 Phone: +86-21-6448-4753 Fax: +86-21-6448-3992

www.robocylinder.de

Court